

Fiber Optic Noncontact Ratio Thermometers





FR1 Highlights

- Fiber optic cable field-replaceable without blackbody recalibration (non-laser modules)
- Laser aiming available on selected models
- Provides accurate measurement of targets that: are obstructed by smoke, steam or particulates, or are either moving or smaller than the instrument's field of view
- Measures from 500°C to 2500°C (932°F to 4532°F) with three models
- Fast response time of 10 mSec
- One or two-color operation
- Simultaneous analog and digital outputs

Alarms:

- Programmable relay output (dual-temperature setpoints or "fail-safe")
- Unique "dirty window" alarm (attenuation measurement US Patent No. 5,815,410)

Communications:

- Bi-directional RS485 communications
- Supports up to 32 Marathon Series sensors on a multipoint network
- Windows® Marathon Support Software (operates under WIN 3.1/95/98/NT4 Windows 2000, XP)

Field Calibration Software

Marathon FR1 fiber optic ratio thermometers consist of a rugged fiber optic cable plus optical head assembly connected to a housing. The housing contains a detector, processing electronics, internal user interface/LED display, and termination connections for field wiring. FR1 thermometers permit target measurement in harsh industrial environments that are inaccessible, very hot, or located within strong electromagnetic fields.

The optional FR1 Optical Head consists of a small stainless steel cylindrical housing capable of withstanding ambient temperatures up to 200°C (392°F) or 315°C (600°F). The Optical Head accommodates an air-purge accessory to prevent lens contamination. The fiber optic cable is protected by stainless steel metal armor.

Specifications

Measurement

Models FR1A FR1B FR1C	Temperature Ranges 500°C to 1100°C (932°F to 2012°F) 700°C to 1500°C (1292°F to 2732°F) 1000°C to 2500°C (1832°F to 4532°F)	
Detector	Si/Si-layered detector, 1 µm	
Fiber Cable Lengths 1m (3'), 3m (10'), 6m (19'),	and 10m (32')	
Accuracy No attenuation Up to 95% attenuation Up to 95% attenuation	± (0.3% Tmeas +2°C); Tmeas in ℃ ± (1% Tmeas +2°C), FR1A and FR1B ± (1.3% Tmeas +2°C), FR1C	
Repeatability	±1°C	
Temperature Resolution	±1°C or °F	
Response Time	10 mSec; averaging selectable to 10 sec	
Emissivity (one-color) 0.1 to 1.0 in 0.01 increments		
Slope (two-color)	0.085 to 1.150 in 0.001 increments	
Signal Processing	Peak Hold, Averaging, Advanced Peak Hold	

Optical

Mode	ls D:S*		n Spot Size @ Focus Di CF2	stance SF0
FR1A**	20:1	5mm (0.2 in) @ 102mm (4")	15mm (0.6 in) @ 305mm (12")	83mm (3.3 in) @ 1524mm (60")
FR1B**	40:1	3mm (0.1 in) @ 102mm (4")	8mm (0.3 in) @ 305mm (12")	44mm (1.7 in) @ 1524mm (60")
FR1C	65:1	1.6mm (0.06 in) @ 102mm (4")	5mm (0.18 in) @ 305mm (12")	27mm (1.05 in) @ 1524mm (60")
*At 90% energy		asar aiming	CF=close focus; SF=standar	d focus

Available with laser aiming

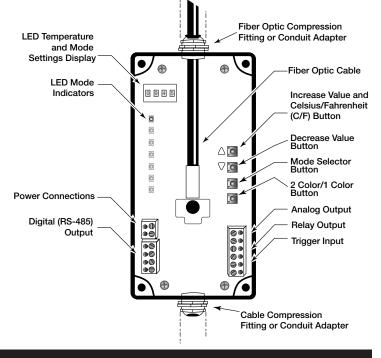
Electrical

Outputs	0/4–20 mA; RS-485, 2-wire/4-wire, networkable to 32 sensors; Relay (SPST 48V, 300 mA, response time < 2 mSec)	
Power Requirements	24 VDC, 500 mA, ±20%	
Compliance	CE low voltage directive; EN 61326	

General

Environmental Rating	NEMA-4 (IEC 529, IP 65)
Ambient Temperature Electronics housing With water cooling option Fiber cable/Optical head	0°C to 60°C (32°F to 140°F) 0°C to 150°C (32°F to 300°F); 2 I (0.5 gal) per minute 16°C (62°F) 0°C to 200°C (32°F to 392°F); standard temperature rating 0°C to 315°C (32°F to 600°F); high temperature option
Air Purge	0.5 to 1.5 l/sec (1-3 CFM)
Storage Temperature Electronics housing	-20°C to 70°C (-4°F to 158°F)
Relative Humidity	10% to 95% non-condensing
Shock (Electronics Housing)	MIL-STD-810D (IEC 68-2-27)
Vibration (Electronics Housing)	MIL-STD-810D (IEC 68-2-6)
Weight Electronics Housing Optical Head	0.71 kg (25 oz) 0.10 kg (3 oz)
Cable protection	Rated to 200°C; stainless steel armor; Viton coating, rubber "boot", and NEMA-4 (not available on high temperature cable); provision for conduit to protect fiber cable

User Interface

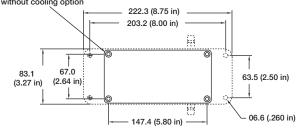


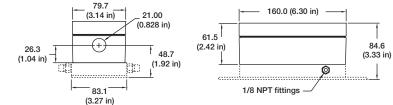
Physical Dimensions

Electronics Housing

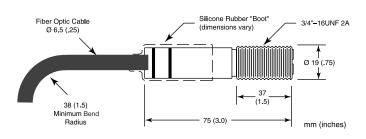
(Cooling Platform option "W" shown as a dotted line)

Mounting hole diameter 5mm (0.188 in) Fastner head diameter 8mm (0.31 in) MAX for units without cooling option





Optical Head



Accessories

Air Purge Collar

Air purge collar and stainless steel sighting-tube, 150mm (6 in) long, 25mm (1 in) diameter: **(XXXFOHAPA).**

Right Angle Mirror (XXXCIACRA) Connects to Optical Head

NIST Calibration (2132558)

Power Supply (24VDC, 110/220VAC input) and Marathon Terminal Block mounted in a NEMA 4 (IP65) enclosure **(RAYMAPB)**

Power Supply 24VDC 1.1A Switching power supply with universal input (110/220V) (XXX2CDCPSS)

Spare Marathon Terminal Block Accessory (XXXMATB)

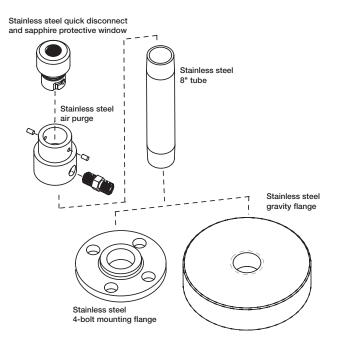
Spare Marathon Terminal Block in a NEMA-4 enclosure (XXXMATBN4)

SMART RS485/RS232 CONVERTERS

DB25 to Terminal Strip Interface Converter, recommended for direct wiring between a serial interface and the Marathon terminal block **(XXX485CVT)**

Rooftop Mounting/Purging

Available with flange **(XXXFORFMF)** or gravity-held base **(XXXFORFMC)** with quick-release fitting for Optical Head, sapphire window, stainless steel pipe-cap or flanged mounting base.



RAYFR1	A B C D E F Image Image		
Model	Description		
RAYFR1	Raytek Fiber-optic Ratio Thermometer		
Code A	Temperature Range		
А	500°C to 1100°C (932°F to 2012°F) minimum temperature specified at 50% attenuation; D:S≥ 20:1		
В	700°C to 1500°C (1292°F to 2732°F) minimum temperature specified at 50% attenuation; D:S≥ 40:1		
С	1000°C to 2500°C (1832°F to 4532°F) minimum temperature specified at 50% attenuation; D:S≥ 65:1		
Code B	Focus Option		
SF0	Standard Focus Head-focus distance: ∞		
CF1	Close Focus Head-focus distance: 100mm (4 inch)		
CF2	Close Focus Head-focus distance: 300mm (12 inch)		
Code C	Fiber Cable Length		
01	1m (\approx 3') length fiber-optic cable with connector		
03	$3m (\approx 10')$ length fiber-optic cable with connector		
06	$6m (\approx 19.7')$ length fiber-optic cable with connector		
10	10m (\approx 32.8') length fiber-optic cable with connector		
Code D	Laser Aiming Option		
L	NOTE: Laser aiming option available only on FR1A and FR1B models		
Code E	Cooling Platform Option		
W	Water cooled mounting platform for FR1 housing		
Code F	High Temperature Fiber Cable		
Н	Rated to 315°C (600°F); option excludes Viton Sheath and NEMA-4 rating		
Typical Model Number	RAYFR1BCF103LW		

Raytek Automation Products: Noncontact Temperature Measurement for Industrial Applications

 Raytek Corporation

 Worldwide Headquarters

 1201 Shaffer Rd. PO Box 1820

 Santa Cruz, CA 95061-1820 USA

 Tel:
 1 800 866 5478

 1 831 458 1110

 Fax:
 1 831 458 1239

 solutions@raytek.com



To find a Raytek office near you please visit www.raytek.com

Worldwide Service

Raytek offers services including emergency repairs and calibration. For more information, contact your local office or e-mail: support@raytek.com





© 2006 Raytek Corporation (2-4902 Rev. H) 3/2006 Fluke and the Fluke Raytek logos are registered trademarks of Raytek Corporation. Viton is a registered trade mark of DuPont Dow Elastomers. Windows is a registered trademark of Microsoft Corporation. Specifications subject to change without notice.