
# MM LT, MT, G5



## Noncontact Temperature Measurement for Industrial Applications



#### The Marathon™ Series MM

- High resolution 70:1 optics
- Precision focusable optics
- Optical and laser sighting standard
- Available color video sighting
- Real time ambient background temperature compensation
- Easy to use operator interface
- Rugged stainless steel housing
- Simultaneous analog and digital outputs
- Field Calibration Software
- Windows® DataTemp® Multidrop software for data acquisition, display and analysis



arathon™ MM infrared thermometers provide superior accuracy in demanding industrial process applications. The MM features an advanced electrooptical design, digital electronics and an intuitive easy to use push button interface—all combined in a rugged, compact stainless steel housing. The sensor can be easily set up for stand alone operation or configured for a multi sensor network. All Marathon MM Series sensors feature both through-the-lens optical sighting and laser sighting for optimum sensor alignment and set-up. The MM is also available with optional video sighting.

All Marathon Series thermometers include bi-directional, RS-485 serial communications between the sensor (or a local area network of sensors) on the factory floor and a personal computer in the control room. This enables remote setup, monitoring, calibration, and maintenance, especially valuable for installation in hard-to-reach locations.

#### **Highlights:**

- Optional color video sighting
- High resolution optics
- Precision focus optics
- Rugged stainless steel housing
- Real time ambient background temperature compensation
- 3 different spectral responses to meet every demanding application
- Laser sighting in addition to through the lens optical sighting
- Measures from -40°C to 2250°C (-40°F to 4082°F) depending on model
- Capture transient events as fast as 20 ms
- Simultaneous analog and digital outputs
- Programmable isolated relay output
- Bi-directional RS485 communications
- Supports up to 32 Marathon Series sensors on a multipoint network
- Windows DataTemp Multidrop Software (NT4, Windows 2000, XP compatible)
- Field Calibration Software

## **Specifications**

Model	Temperature Ranges	Spectral Response	Response Time (95% response)
LTS <sup>(1)</sup>	-40°C to 800°C (-40°F to 1472°F)	8 - 14 µm	120 ms
G5L	250°C to 1650°C (482°F to 3002°F)	5 µm	60 ms
G5H	450°C to 2250°C (842°F to 4082°F)	5 µm	60 ms
MTS	250°C to 1100°C (482°F to 2012°F)	3.9 µm	120 ms
Accuracy <sup>(2)</sup>	±1% of reading for Tmeas > 100°C, 1°C for Tmeas < 100°C		
Repeatability	±0.5% of reading or ±0.5°C, whichever	is greater	
Optics(3)	70:1		
Temperature Resolution	0.1° K on 4 – 20 mA output		
Emissivity	0.100 to 1.100, in 0.001 increments		
Signal Processing	Peak hold, valley hold, averaging, ambie temperature compensation	ent background	1

- (1) 2k Accuracy temperatures 0°C to 40°C (32°F to 104°F)
- (2) Accuracy @ Ambient 23°C ± 5°C (73°F ± 9°F)
- (3) Measured @ focal distance

#### **Electrical Specifications**

Power Supply	24 VDC ± 20%, 500 mA	
Outputs		
Analog	0 - 20 mA, 4 - 20 mA, 14 bit resolution, max. current loop impedance: 500 ohms.	
Digital RS-485	Networkable to 32 sensors, Baud rate: 300, 1200, 2400, 9600, 19200, 38400, 57600 (default), 115200. Data format: 8 bit, no parity, 1 stop bit, 4-wire mode (full-duplex) or 2-wire mode (half duplex), selectable via control panel or software, 2-wire: max. 57600 Baud	
Relay	Contacts max. 48 V, 300 mA, response time < 2 ms, (software programmable)	
Display	5 digit backlit LCD display	
External Input		
Input Voltage	0 to 5 VDC functions: trigger, ambient background temperature compensation, or emissivity setting	

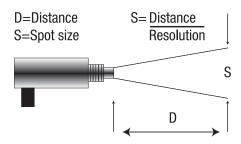
### **Environmental Specifications**

Environmental rating	NEMA-4 (IEC 529, IP 65)	
EMI	CE compliant to IEC 61326, performance criteria B	
Relative Humidity	10% to 95% non-condensing	
Storage Temperature	-20°C to 70°C (-4°F to 158°F)	
Ambient Temperature with video option with air cooling with water cooling with Thermojacket	5°C to 65°C (41°F to 150°F) without cooling 5°C to 55°C (41°F to 131°F) 10°C to 120°C (50°F to 250°F) 10°C to 175°C (50°F to 350°F) water cooled 10°C to 315°C (50°F to 600°F)	
Vibration	MIL-STD-810D (IEC 68-2-6) 2G's, 10 - 150 Hz, 3 axis	
Mechanical Shock	MIL-STD-810D (IEC 68-2-27) 5G's, 11 ms duration, 3 axis	
Weight	0.7 kg (24.7 oz)	

# Easy to Use Interface

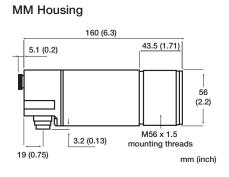
# Marathon MM Control Panel Laser LED Increase value Enter Next mode indicator Display Decrease value

# **Focusable Optics**

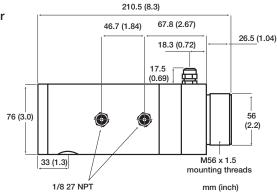


LT, MT, G5 D=200mm to 2.2m (7.8 inch to 7.2 feet)

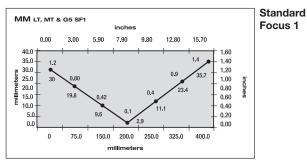
## **Physical Dimensions**



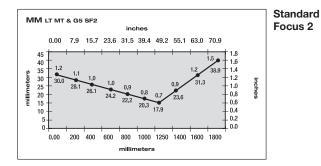
MM with Air/Water Cooled Housing



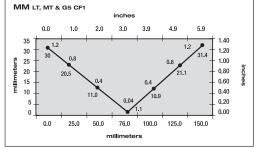
## **Nominal Optical Specifications**



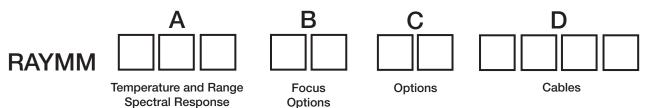
Close Focus 1



Standard Focus 3



LT, MT, and G5 D:S ratio measured at 90% energy. Other focus options available. Close Focus 1 only available on LT units.



	op. or
Model	Description
RAYMM	
Code A	Temperature Range
LTS	Low Temp: -40°C to 800°C (-40°F to 1472°F) / 8 to 14 microns, 120 mSec Response Time
MTS	Medium Temp: 250°C to 1100°C (482°F to 2012°F) / 3.9 microns, 120 mSec Response Time
G5L	Glass Surface: 250°C to 1650°C (482°F to 3002°F) / 5.0 microns, 60 mSec Response Time
G5H	Quartz Surface: 450°C to 2250°C (842°F to 4082°F) / 5.0 microns, 60 mSec Response Time
Code B	Focus Option
SF 1	Standard Focus 1 Optics focused @ 200mm (8")
SF 2	Standard Focus 2 Optics focused @ 1.25m (49")
SF 3	Standard Focus 3 Optics focused @ 2.2m (87")
CF 1	Close Focus Optics focused @ 76mm (3")
VF 1	Variable Focus Optics focused range 200mm to 2m (7.8" to 7.2')
Code C	Options must be specified at the time of order
L	Laser Sighting – Standard Model
V	Video sighting option (in addition to optical sighting) Note: Video sighting replaces the laser sighting feature
W	Coolable Housing, includes Lens Air Purge Collar <b>Note:</b> For ambient temperatures exceeding 175°C (350°F), See Thermojacket
Typical Model Number	RAYMMLTSSF3V Specifies a LT model with standard focus 3 optics, video sighting option.

### **Accessories**

Adjustable pipe adapter assembly (XXXTXXAPA) \*\* Air purge collar (XXXMMACAP) \* Mounting flange for use with sighting tubes (XXXTXXMST)\*\* Swivel bracket (XXXTXXACSB) \* \*\* For use with ThermoJacket only Adjustable bracket (XXXMMACAB) **Sighting Tubes** Right angle mirror (XXXMMACRA) 300mm (12 in.) SIGHTING TUBE, ceramic (up to 1500°C) (XXXTSTC12)

Pipe adapter (Compatible with Sighting Tubes) (XXXMMACPA) \* 300mm (12 in.) SIGHTING TUBE stainless steel (up to 800°C) (XXXTST12) Adjustable pipe adapter assembly (Compatible with Sighting Tubes) 300mm (12 in.) SIGHTING TUBE, carbon steel; 45 degree end-cut with (XXXTXXAPA)

slotted weep hole at base. (BEESIGHTT) \*Compatible with standard unit and "W" option (not ThermoJacket)

Power Supply (24VDC, 110/220VAC input) and Marathon Terminal Block Flow Regulators mounted in a NEMA 4 (IP65) enclosure (RAYMAPB) Water flow regulator (water cooling) (XXXTXXWR)

Power Supply 24VDC 1.1A Switching power supply with universal input (110/220V) (XXX2CDCPSS)

Spare Marathon Terminal Block Accessory (XXXMATB)

Spare Marathon Terminal Block in a NEMA-4 enclosure (XXXMATBN4) RS485/RS232 CONVERTER

DB25 connector to Terminal Strip Interface Converter, for direct wiring between a serial interface and the Marathon terminal block (XXX485CVT)

#### The Worldwide Leader in Noncontact Temperature Measurement

Raytek Corporation Worldwide Headquarters

Adjustable mounting base (XXXTXXMB)\*\*

Santa Cruz, CA USA

1 800 227 8074 (USA and Canada, only)

1 831 458 3900 solutions@ravtek.com

European Headquarters

Berlin, Germany 49 30 4 78 00 80 raytek@raytek.de

France Tel: 0800 888 244 info@raytek.fr

Air purging flow/regulator assembly with air filter (XXXTXXAR)

Cooling air flow regulator (high capacity) (XXXTXXCAFR)

ThermoJacket housing; for Marathon MM (RAYTXXTJ4)

ThermoJacket Housing Rated to 315 °C (600 °F)

Mounting flange for ThermoJacket (XXXTXXMF)\*\*

ukinfo@raytek.com

United Kingdom Tel: +44 1908 630 800

China Headquarters Beijing, China

8610 6438 4691 info@raytek.com.cn

To find a Raytek office near you, please visit www.raytek.com

Worldwide Service

Raytek offers services, including repair and calibration. For more information, contact your local office or e-mail support@raytek.com









www.raytek.com